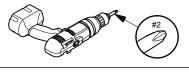
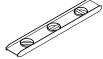
ADAPTABLE

Adaptable Wall Mount Tackboard/Markerboard

Installation Instructions

Tools Required



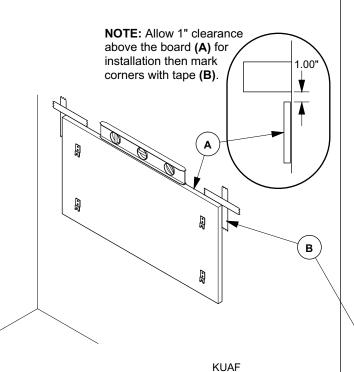




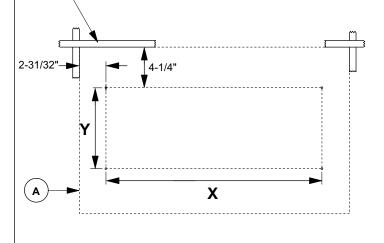
Locate board (A) on wall

2

Determine location of screws (C)



Nominal Tackboard Size	х	Y
16 x 24	18.00	9.00
16 x 30	24.00	9.00
16 x 36	30.00	9.00
16 x 40	34.00	9.00
16 x 42	36.00	9.00
16 x 48	42.00	9.00
16 x 60	54.00	9.00
24 x 24	18.00	17.00
24 x 30	24.00	17.00
24 x 36	30.00	17.00
24 x 40	34.00	17.00
24 x 42	36.00	17.00
24 x 48	42.00	17.00
24 x 60	54.00	17.00
32 x 24	18.00	25.00
32 x 30	24.00	25.00
32 x 36	30.00	25.00
32 x 40	34.00	25.00
32 x 42	36.00	25.00
32 x 48	42.00	25.00
32 x 60	54.00	25.00



CUSTOMER SERVICE PHONE: 1-800-426-8562

HAWORTH

E.C.O. No: 360-130

KUAM

Page: 1 of 2

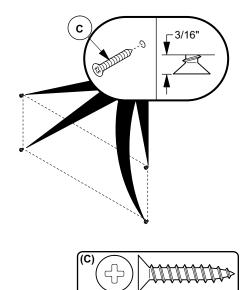
Part No: 7029-9578

Rev: B

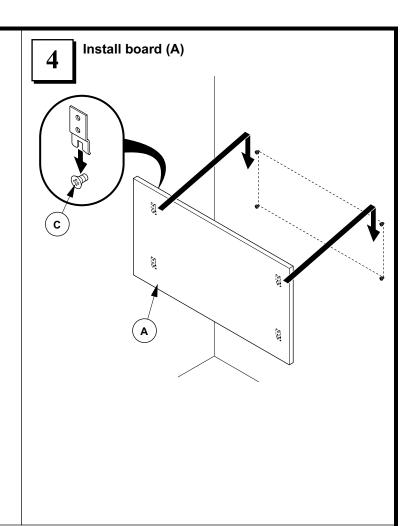
3 Insta

Install screws (C)

NOTE: Due to varying wall construction, flathead fasteners and anchors are not included and must be field supplied.



#10 Flat Head Screw



CUSTOMER SERVICE PHONE: 1-800-426-8562

|HAWORTH®

E.C.O. No: 360-130

Page: 2 of 2

Part No: 7029-9578

Rev: B